# HIGH VOLTAGE MV/HV Cable Testing – VLF Technology VLF Withstand – VLF Tan Delta – VLF Partial Discharge

## High Voltage, Inc. offers VLF test equipment for all medium and high voltage cables up to 161 kV.

**Diagnostic field testing of cables is now here.** All three technologies shown above are very well proven for testing MV cables. Any VLF model from HVI can be used to perform the three tests described. Our 200 kV VLF tests HV cables.

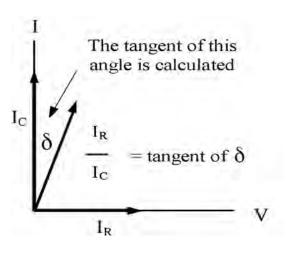
Withstand and Diagnostic field testing of medium and high voltage cable is now practical using HVI VLF technology along with commercially available Tan Delta and Partial Discharge measuring devices. The use of multi-ton, very expensive power frequency resonant equipment is no longer necessary. VLF products from HVI are far smaller, lighter, easier to transport, and less expensive: everything needed to bring factory cable testing methods to the field. These tests are performed off-line, providing the most information possible. Test procedures and test specifications are within IEEE and other Standards.

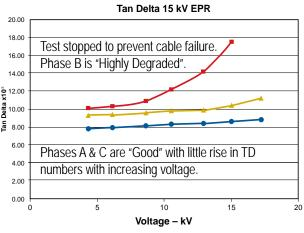
## **VLF Withstand Testing**

The most basic use of the VLF is to perform a go/no-go withstand test to expose defects that cannot hold the test voltage. If a cable can't hold  $\sim 1.5 - 3$  times normal voltage, depending on cable class, find out now. Let failure occur during downtime, make the repair, and not worry about that cable for many years. It is very useful following installation, repair, or to insure critical cables are sound. In situations where the user can tolerate a failure during the test, it is the simplest and most certain way to test a cable. Any defect severe enough to be driven to partial discharge is allowed to fail. Lesser defects and good insulation are unaffected. It is the ultimate diagnostic test.

## **Tangent Delta/Dissipation Factor/Loss Angle Testing**

When a non destructive diagnostic test is preferred over a withstand test, there are proven options. The first technique and the most common is a Tan Delta test. This is a "global" test of the cable, providing the condition from end to end. Using a VLF as the voltage source and a separate divider to make the measurements, the voltage is raised while measuring the Tan Delta of the cable. If a cable is perfect, it behaves like a capacitor where there is a phase shift of 90° between the voltage and current. The more degraded the insulation and accessories are, the more this angle becomes less than 90°, as resistive leakage current is added. This change in the angle is easily measured and assumptions can be made about the degree of degradation. The absolute TD number is important, but more indicative is if the curve trends sharply upward as the voltage is raised, the cable is highly degraded. Test many cables and rate them as Highly or Moderately Degraded, or Good. This data is used to help prioritize cable replacement, injection, and/or to determine what other tests may be of value. TD testing is easily performed and interpreted.







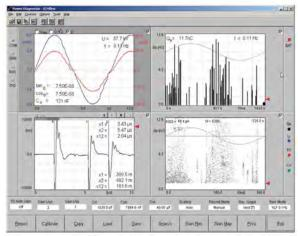
31 County Rt. 7A, Copake, NY 12516 • (518) 329-3275 • Fax: (518) 329-3271 E-Mail: sales@hvinc.com • Web: www.hvinc.com

High Voltage, Inc. designs and manufactures high voltage test equipment for utility and industrial applications. Also available are Very Low Frequency (VLF) high voltage AC test sets, oil dielectric test sets, AC and DC instrumented test sets, cable fault locators and other products.

## **MV/HV Cable Testing – VLF Technology**

## **Partial Discharge Testing**

Partial Discharge testing is fairly new using VLF, yet proven and accepted. The obvious advantage to using VLF rather than power frequency systems is the smaller size, lower weight, far less power consumed, and price. PD testing attempts to locate defects and their severity along the cable path. While TD testing provides the overall health of the cable, PD testing finds individual locations of electrical discharge. The operator then makes a determination whether the level of PD is worrisome or acceptable. Any PD in the insulation at levels near or slightly above operating voltage is unacceptable, whereas accessories can survive with rather high levels of PD. This is where the interpretive nature of PD testing comes in. With no real guide as to what is and isn't acceptable PD and at what voltage level, particularly in accessories, interpretation can be difficult. Also measured are the Partial Discharge Inception Voltage (PDIV) and the PD Extinction Voltage (PDEV). Knowing where PD begins relative to applied voltage compared to normal operating voltage, and where the PD extinguishes when voltage



Sample PD Screen Shot: Location and Amplitude Power Diagnostix Systems GmbH

is lowered, provides valuable data used in the interpretation. PD testing is of great value, although the most expensive

## Conclusion

All three methods of testing provide useful information, but different information. None are suited for every situation. None can provide all the information needed about a cable system. Ideally, all three technologies with the data they provide should be performed before making a decision. The cost of the test, the cost to buy the equipment, the ease of the test, the ease of interpretation, the skill of the operator necessary, the availability of the equipment, the cable design, age, ease of repair, the data needed to make cable maintenance decisions, and whether cable failure during the test is permissible are all vital in selecting what tests are best for your cable system.

## No other company can offer as much as HVI. All three methods have been used for years and are well proven for testing cables. Select one or more to learn as much as possible about your cables



200kV VLF Withstand, VLF TD & VLF PD Test Truck Inducor Ingenieria S.A. Argentina

Not shown: 50 kV, 60 kV, 65 kV & 200 kV Load ratings from 0.4  $\mu\text{F}$  – 50  $\mu\text{F}$ 



HIGH VOLTAGE, INC. 31 County Rt. 7A, Copake, NY 12516 • (518) 329-3275 • Fax: (518) 329-3271 E-Mail: sales@hvinc.com • Web: www.hvinc.com

High Voltage, Inc. designs and manufactures high voltage test equipment for utility and industrial applications. Also available are Very Low Frequency (VLF) high voltage AC test sets, oil dielectric test sets, AC and DC instrumented test sets, cable fault locators and other products.